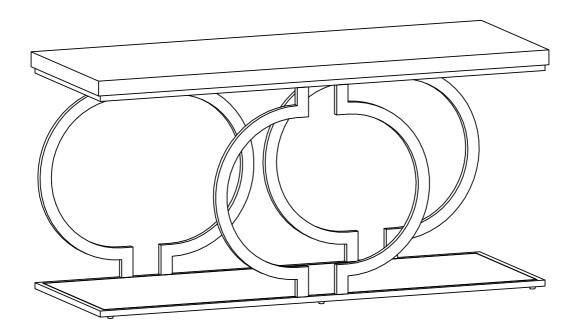


LITTLE TREE

Assembly Instructions



Model No. HOGA-XK00329

Model No. HOGA-XK00330

Model No. HOGA-XK00382

Console Table

Call us! We're here to help!

If you have any issues with this product, please contact our customer service team **before returning** it.



We want you to be completely satisfied with your purchase! If anything is missing, damaged, incorrect, or not what you expected, don't worry. Please keep the outer packaging and take photos of both the packaging and products, and then reach out to us at **support@tribesigns.com** or call us at **1-424-220-6888.** We'll take care of everything and send you a free replacement, so you can enjoy your purchase as soon as possible without any hassle.

Assembly Instructions:

- 1. Carefully read these instructions and keep them for future reference.
- 2.Refer to the parts list for guidance and ensure that you have all the pieces before starting the assembly process, if anything is missing, damaged, incorrect, contact us FIRSTLY BEFORE assembling. 3.When assembling, place all parts on a soft, clean, and flat surface, such as a carpet, to prevent any scratches.
- 4.To avoid misalignment of the holes, Please don't full tighten the screws until you ensure all parts in place.

Follow Tribesign:



Facebook



Twitter



Pinterest




VouTube



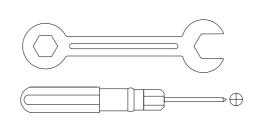
Instagram

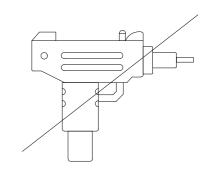




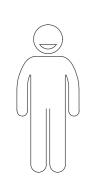


x1




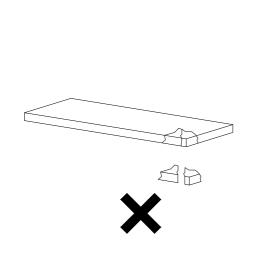


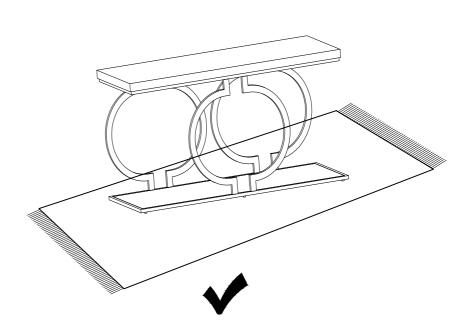
When using the electric screwdriver, Reduce the power and torque to avoid damaging the furniture



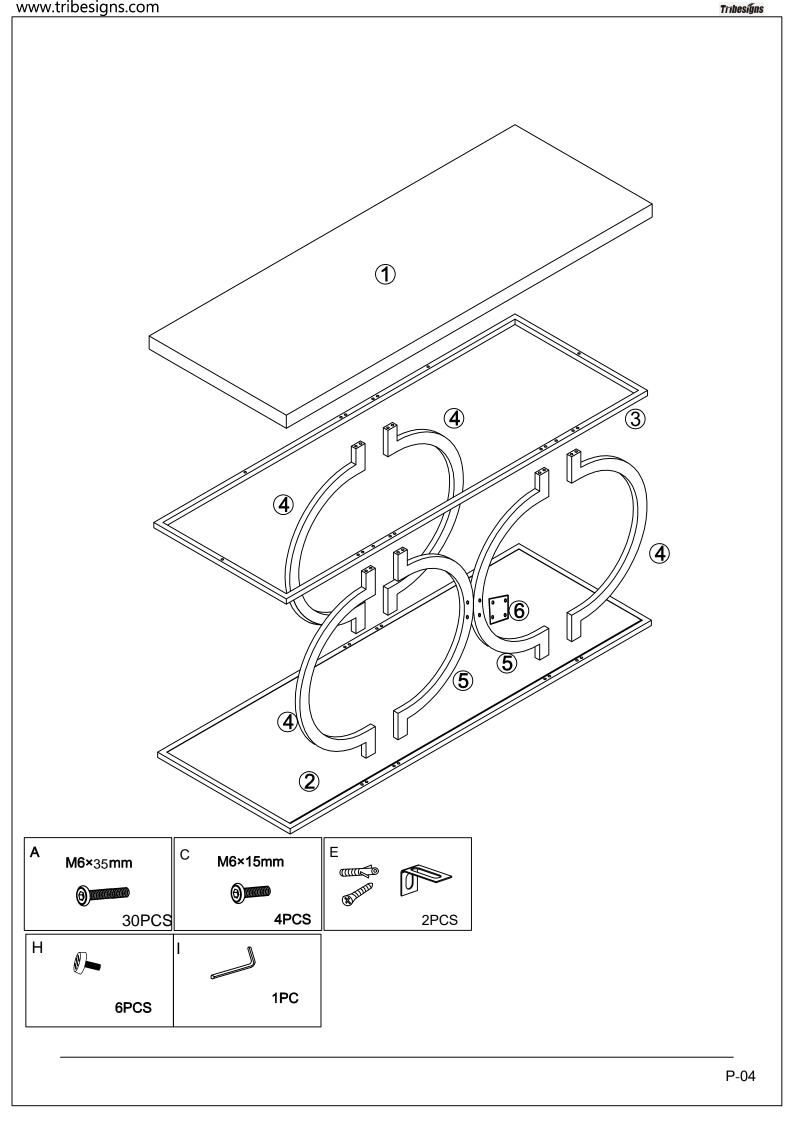
?



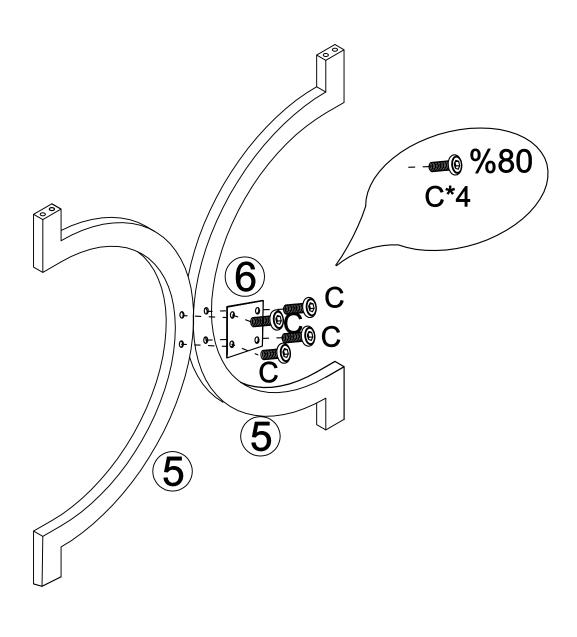





Install tip-over restraint provided)
Use of tip-over restraints may only reduce but not eliminate, the risk of tip-over.

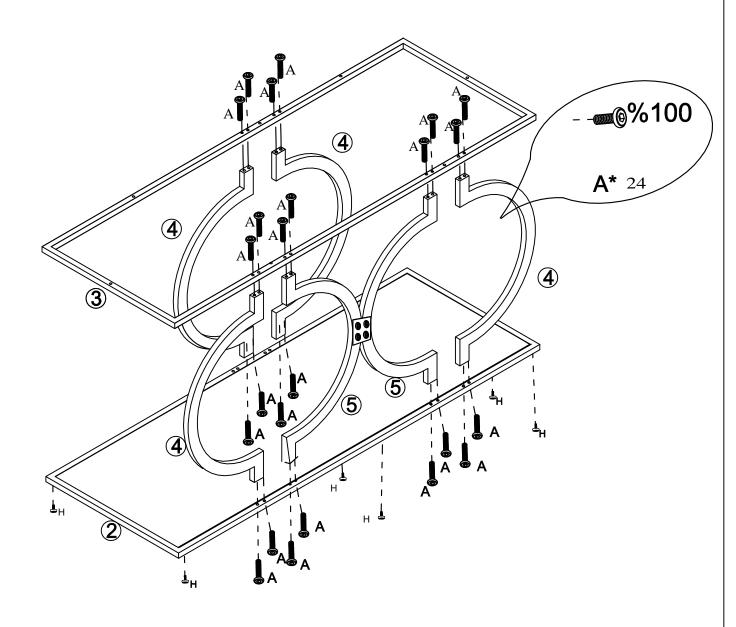


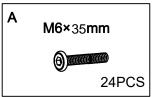
1

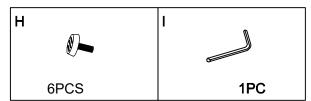




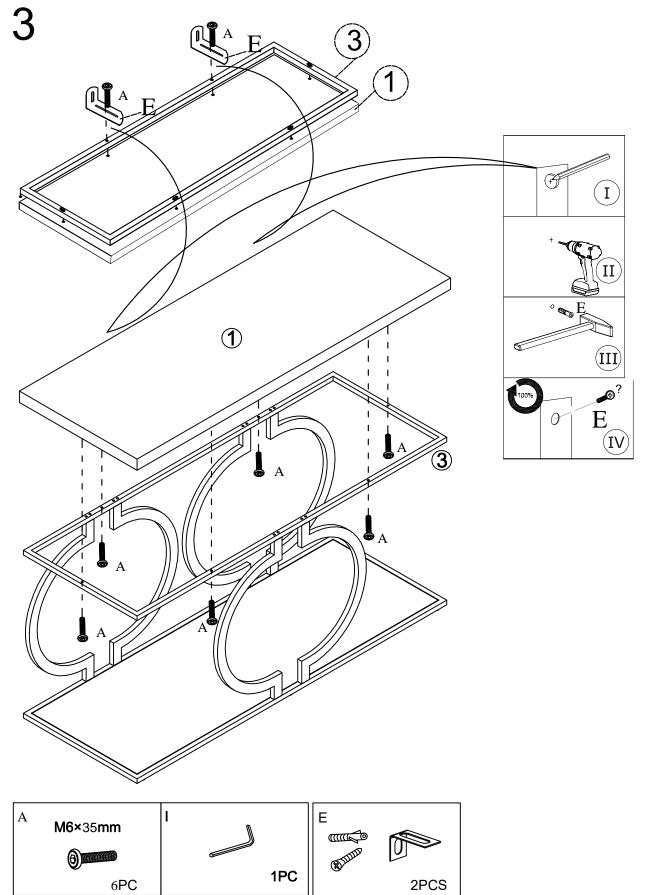
2







Tribesigns



Thanks for choosing Tribesigns product, your satisfaction is our priority If you have any installation problems or any damages caused by shipping feel free to contact us at "support@tribesigns.com", our friendly customer service will solve problem for you.



No heartburn, when we handle the return

Our way



support@tribesigns.com



Replacement/Refund



You

Their way



Re-package item



Schedule pick-up



Track package



Replacement



You

Contact our customer service team



support@tribesigns.com www.tribesigns.com

