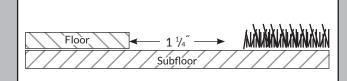


TRANSITIONINSTALLATION



Dimension: 1.5"w x 0.25"h



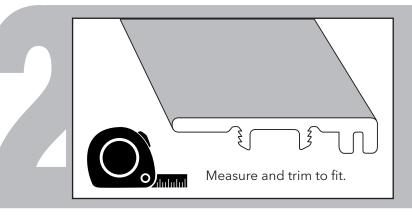
Install the flooring leaving a 1-1/4" gap between the two floor surfaces for the end cap installation.

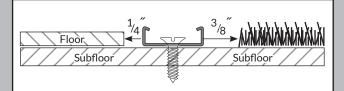
V-EC-14

WATERPROOF **END CAP**

Used to fill the gap between the floor and carpet, hearths or against sliding doors.

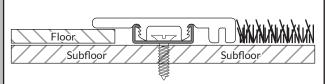
Used with floors ranging from 2-6mm height.





Place the track between the flooring leaving a 1/4" spacing between the track and floor planks. Screw track to subfloor using included screws (or glue down with construction adhesive).

Surface: Wear resistant Core Material: Rigid PVC



Starting at one end, press the molding into the track inching along the length of the molding. *It will NOT snap in all at once. You may also use a rubber mallet.*