30" Industrial Style Dual Fuel Range

800 Series - Stainless Steel HDS8055U





HDS8055U Stainless Steel

Also available in:

Black HDS8045U Stainless Steel

First 30" Bosch Industrial Style Range with double ring burner.

Features & Benefits

Powerful 18,000 BTU double ring burner speeds cooking time.

Genuine European Convection for even cooking results on multiple racks.

Dishwasher safe grates for easy cleaning.

Dampened hinges softly and quietly guide the door shut

Heavy-duty metal knobs for a premium look and feel.

0 10 4	
General Properties Cooking modes	Bake, Convection Bake, Broil, Convection Broil, Convection Roast, Pizza, Proof, Multi-rack Genuine European Convection, Sabbath Mode, Temperature Probe
Cleaning type	Catalytic clean
Type of grate	Cast iron
Knob material	Metal
Interior light	1
Kitchen timer	Yes
Drawer type	Not available
Sealed burners	Yes
Oven Performance	
Bake / broil element watts (W)	1,700 / 2,900 W
Convection element watts (W)	2,700 W
Burner Performance	
Total cooktop burners	5
Total cooktop (NG / LP) BTU	48,000 / 48,000
Power of front left burner (NG / LP) BTU	5,000 / 5,000
Power of back left burner (NG / LP) BTU	10,000 / 10,000
Power of center burner (NG / LP) BTU	18,000 / 18,000
Power of back right burner (NG / LP) BTU	5,000 / 5,000
Power of front right burner (NG / LP) BTU	10,000 / 10,000

Technical Details	
Circuit breaker (A)	20 A
Volts (V)	208V / 240V
Frequency (Hz)	60 Hz
Power cord length (in.)	N/A
Plug type	N/A
Energy source	Mixed Electric / Gas
Gas type	Natural gas 14.9 mbar (USA) [7" WC]
Alternative gas type	LP 27.4 mbar (USA) [11" WC]
Dimensions & Weight	
0 11 1:	
Overall appliance dimensions (HxWxD)(in.)	36" x 29 15/16" x 24 15/16" (26 1/2" with bull nose)
	24 15/16" (26 1/2"
dimensions (HxWxD)(in.) Required cutout size	24 15/16" (26 1/2" with bull nose)
dimensions (HxWxD)(in.) Required cutout size (HxWxD)(in.) Adjustable range height	24 15/16" (26 1/2" with bull nose) 36" x 30" x 25" 35 9/16" Min.
dimensions (HxWxD)(in.) Required cutout size (HxWxD)(in.) Adjustable range height (in.)	24 15/16" (26 1/2" with bull nose) 36" x 30" x 25" 35 9/16" Min. 36 9/16" Max.
dimensions (HxWxD)(in.) Required cutout size (HxWxD)(in.) Adjustable range height (in.) Oven cavity size (cu. ft.) Overall oven interior	24 15/16" (26 1/2" with bull nose) 36" x 30" x 25" 35 9/16" Min. 36 9/16" Max. 4.0 17 3/8" x 24 1/3" x 18 3/8" 17 5/16" x
dimensions (HxWxD)(in.) Required cutout size (HxWxD)(in.) Adjustable range height (in.) Oven cavity size (cu. ft.) Overall oven interior dimensions (HxWxD)(in.) Usable oven interior	24 15/16" (26 1/2" with bull nose) 36" x 30" x 25" 35 9/16" Min. 36 9/16" Max. 4.0 17 3/8" x 24 1/3" x 18 3/8" 17 5/16" x
dimensions (HxWxD)(in.) Required cutout size (HxWxD)(in.) Adjustable range height (in.) Oven cavity size (cu. ft.) Overall oven interior dimensions (HxWxD)(in.) Usable oven interior dimensions (HxWxD)(in.)	24 15/16" (26 1/2" with bull nose) 36" x 30" x 25" 35 9/16" Min. 36 9/16" Max. 4.0 17 3/8" x 24 1/3" x 18 3/8" 17 5/16" x 22 13/16" x 17 1/8"

Use and care manual, installation guide, LP conversion kit, 2 standard racks



Accessories: To purchase Bosch accessories, cleaners & parts please visit www.bosch-home.com/us/store or call 1-800-944-2904 (Mon to Fri 5 am to 6 pm PST, Sat 6 am to 3 pm PST).

Notes: All height, width and depth dimensions are shown in inches. BSH reserves the absolute and unrestricted right to change product materials and specifications, at any time, without notice. Consult the product's installation instructions for final dimensional data and other details prior to making cutout.

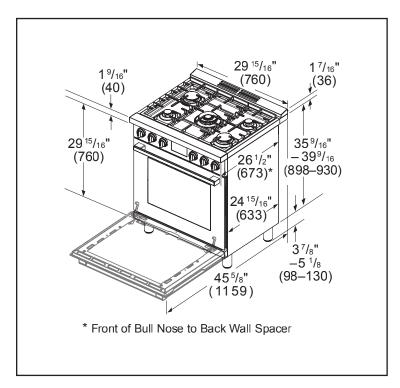
Warranties: Please see Use & Care manual or Bosch website for statement of limited warranty.

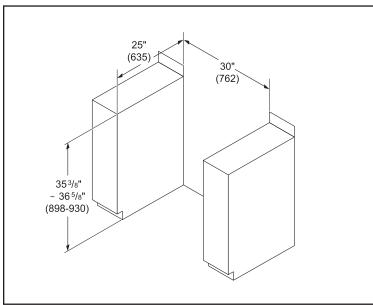
30" Industrial Style Dual Fuel Range

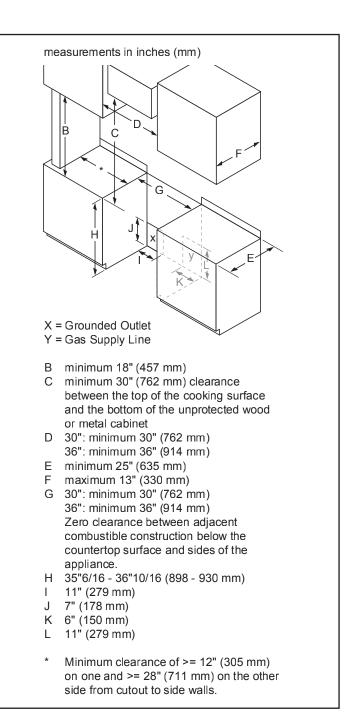
800 Series - Stainless Steel HDS8055U



Installation Details







Accessories: To purchase Bosch accessories, cleaners & parts please visit www.bosch-home.com/us/store or call 1-800-944-2904 (Mon to Fri 5 am to 6 pm PST, Sat 6 am to 3 pm PST).

Notes: All height, width and depth dimensions are shown in inches. BSH reserves the absolute and unrestricted right to change product materials and specifications, at any time, without notice. Consult the product's installation instructions for final dimensional data and other details prior to making cutout.

Warranties: Please see Use & Care manual or Bosch website for statement of limited warranty.