WA45T3400AW

SAMSUNG

Samsung 4.5 cu. ft. Capacity Top Load Washer with Active WaterJet



Signature Features

Large 4.5 cu. ft. Capacity

• Fewer loads, less time in the laundry room, and more time doing the things you love.

Active WaterJet

• Built-in water faucet lets you easily pretreat heavily soiled and stained clothes with a press of a button.

Vibration Reduction Technology+

• Reduces noise and vibration for extra guiet washing.

Available Color





Large 4.5 cu. ft. Capacity



Active WaterJet

Features

- Large 4.5 cu. ft. Capacity
- Active WaterJet
- Vibration Reduction Technology+
- Self Clean
- Smart Care*
- Diamond Drum Interior
- Soft-Close Lid
- 700 RPM Maximum Spin Speed
- AC Motor
- 10 Preset Washing Cycles
- 6 Additional Washing Options
- 5 Temperature Levels
- LED Display: Ice Blue

Convenience

- Child Lock
- Dispenser Trays: Main Wash, Softener, Bleach

Rating

IMEF = 1.57 IWF = 6.5 240 kWh/yr

Electrical Requirement:

120V / 60Hz 15 Amps

^{*}Requires Samsung Smart Washer/Dryer App. The Samsung Smart Washer/Dryer app supports Android OS 2.3.6 or later and iOS 3 or later for iPhone models. Smart Washer/Dryer app available in App Store and Play Store.

WA45T3400AW

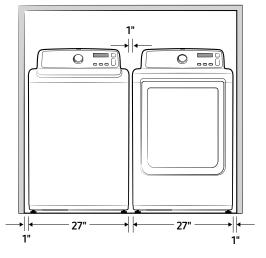
SAMSUNG

Samsung 4.5 cu. ft. Capacity Top Load Washer with Active WaterJet

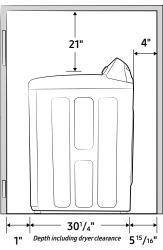
Installation Specifications

Alcove or closet installation

Recessed Area



Side View Confined



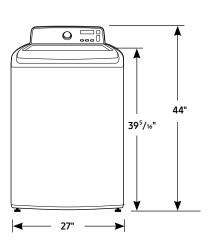
Minimum clearances for closets and alcoves:

Sides – 1" Top – 21" Rear – 5¹⁵/₁₆" Closet Front – 1"

If both the washer and a dryer are installed in the same location, the front of the alcove or closet must have two unobstructed air openings for a combined minimum total area of 72-inch². This clearance requirement is applicable for washers only.

For dryer's clearance requirement, see the dryer's user manual.

Dimensions





10 Preset Washing Cycles:

Normal, Bedding/Waterproof, Heavy Duty, Permanent Press, Delicates, Quick Wash, Self Clean, Rinse and Spin, Spin Only, Deep Wash

6 Additional Washing Options:

Delay End, Presoak, Extra Rinse, Sound On/Off, Child Lock, Smart Care

5 Temperature Levels:

Hot, Warm, Eco Warm, Cool, Cold

3 Soil Levels:

Heavy, Normal, Light

Dispenser Trays:

Main Wash, Softener, Bleach

Warranty

One (1) Year Parts and Labor Three (3) Years Stainless Steel Tub (Part Only) Five (5) Years AC Motor (Part Only)

Product Dimensions & Weight (WxHxD)

Dimensions: 27" x 44" x 29⁵/₁₆"

Weight: 134.5 lbs

Shipping Dimensions & Weight (WxHxD)

Dimensions: $29^{9}/_{16}$ " x $46^{9}/_{16}$ " x 31"

Weight: 145.5 lbs

Color	Model #	UPC Code
White	WA45T3400AW	887276440392
Matching Dyron (Flactuic (Cas)		

Matching Dryer (Electric/Gas)

White DVE45T3400W 887276439617 White DVG45T3400W 887276439624