

## **BASE CABINET DIMENSIONS**

60" W x 21.5" D x 34.5" H



# **FEATURES**

- Solid wood frame & plywood panels
- Dovetail drawers and joints
- Soft closing doors & drawers

# **HARDWARE FINISHES\***



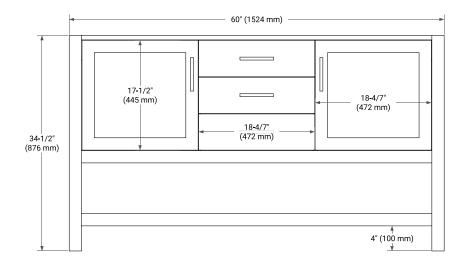
\*Hardware comes preinstalled with the illustrated option.

Other finishes are available on our online store if you prefer a different one.

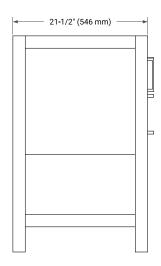
## **AVAILABLE COLORS**



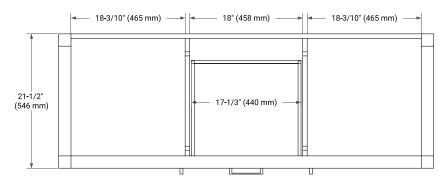
#### **FRONT VIEW**

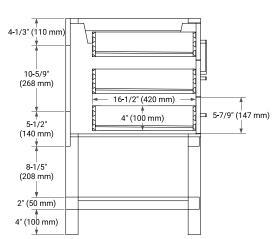


### SIDE VIEW



#### **PLAN VIEW**







## **OVERALL DIMENSIONS**

61" W x 22" D x 1.5" H

### **COUNTERTOP OPTIONS**





Carrara Marble

White Quartz

## **FEATURES**

- Solid countertop with mitered edges & seams
- Undermount white rectangular sink
- Pre-drilled for 8" widespread faucet

### **INCLUDED**

- Countertop
- Matching Backsplash
- Rectangle Sinks

### COUNTERTOP PLAN VIEW

## **EDGE SIDE VIEW**

