

GUARDIAN® SERIES Residential Standby Generators Air-Cooled Gas Engine

INCLUDES:

True Power™ Electrical Technology

16/20/22 kW

- Two Line LCD Multilingual Digital Evolution™ Controller (English/Spanish/ French/Portuguese)
- Two Transfer Switch Options Available: 100 Amp, 16 Circuit Switch or 200 Amp Service Rated Smart Switch. See Page 4 for Details.
- Electronic Governor
- System Status & Maintenance Interval LED Indicators
- Sound Attenuated Enclosure
- Flexible Fuel Line Connector
- Direct-To-Dirt Composite Mounting Pad
- Natural Gas or LP Gas Operation
- 5 Year Limited Warranty
- Capability to be installed within 18" (457 mm) of a building*

Standby Power Rating

Models G007036-0, G007037-0 (Aluminum - Bisque) - 16 kW 60 Hz

Model G007035-0 (Aluminum - Bisque) - 16 kW 60 Hz

Models G007039-0, G007038-0 (Aluminum - Bisque) - 20 kW 60 Hz Models G007043-1, G007042-1 (Aluminum - Bisque) - 22 kW 60 Hz





Note: CUL certification only applies to unbundled units and units packaged with limited circuit switches. Units packaged with the Smart Switch are UL certified in the USA only.

*Only if located away from doors, windows and fresh air intakes, and unless otherwise directed by local codes.

FEATURES

- INNOVATIVE ENGINE DESIGN & RIGOROUS TESTING are at the heart of Generac's success in providing the most reliable generators possible. Generac's G-Force engine lineup offers added peace of mind and reliability for when you need it the most. The G-Force series engines are purpose built and designed to handle the rigors of extended run times in high temperatures and extreme operating conditions.
- TRUE POWER™ ELECTRICAL TECHNOLOGY: Superior harmonics and sine wave form produce less than 5% Total Harmonic Distortion for utility quality power. This allows confident operation of sensitive electronic equipment and micro-chip based appliances, such as variable speed HVAC systems.
- TEST CRITERIA:
 - √ PROTOTYPE TESTED
 - √ SYSTEM TORSIONAL TESTED
- ✓ NEMA MG1-22 EVALUATION✓ MOTOR STARTING ABILITY
- SOLID-STATE, FREQUENCY COMPENSATED VOLTAGE REGULATION: This state-of-the-art power maximizing regulation system is standard on all Generac models. It provides optimized FAST RESPONSE to changing load conditions and MAXIMUM MOTOR STARTING CAPABILITY by electronically torque-matching the surge loads to the engine. Digital voltage regulation at ±1%.
- SINGLE SOURCE SERVICE RESPONSE from Generac's extensive dealer network provides parts and service know-how for the entire unit, from the engine to the smallest electronic component.
- GENERAC TRANSFER SWITCHES: Long life and reliability are synonymous with GENERAC POWER SYSTEMS. One reason for this confidence is that the GENERAC product line includes its own transfer systems and controls for total system compatibility.













GENERAC° features and benefits

16/20/22 kW

Engine

• Generac G-Force design Maximizes engine "breathing" for increased fuel efficiency. Plateau honed cylinder walls and plasma moly rings helps the engine run cooler, reducing oil consumption resulting in longer engine life.

"Spiny-lok" cast iron cylinder walls
 Rigid construction and added durability provide long engine life.

Electronic ignition/spark advance
 These features combine to assure smooth, quick starting every time.

Full pressure lubrication system
 Pressurized lubrication to all vital bearings means better performance, less maintenance and longer engine life. Now featureness to the pressure lubrication system.

ing up to a 2 year/200 hour oil change interval.

Low oil pressure shutdown system
 Shutdown protection prevents catastrophic engine damage due to low oil.

High temperature shutdown
 Prevents damage due to overheating.

Generator

Revolving field
 Allows for a smaller, light weight unit that operates 25% more efficiently than a revolving armature generator.

Skewed stator
 Produces a smooth output waveform for compatibility with electronic equipment.

Displaced phase excitation
 Maximizes motor starting capability.

Automatic voltage regulation
 Regulates the output voltage to ±1% prevents damaging voltage spikes.

UL 2200 listed For your safety.

Transfer Switch (if applicable)

Fully automatic
 Transfers your vital electrical loads to the energized source of power.

NEMA 3R
 Can be installed inside or outside for maximum flexibility.

Remote mounting
 Mounts near your existing distribution panel for simple, low-cost installation.

Evolution™ Controls

Auto/Manual/Off illuminated buttons
 Selects the operating mode and provides easy, at-a-glance status indication in any condition.

Two-line LCD multilingual display
 Provides homeowners easily visible logs of history, maintenance and events up to 50 occurrences.

Sealed, raised buttons
 Smooth, weather-resistant user interface for programming and operations.

Utility voltage sensing
 Constantly monitors utility voltage, setpoints 65% dropout, 80% pick-up, of standard voltage.

Generator voltage sensing
 Constantly monitors generator voltage to ensure the cleanest power delivered to the home.

Utility interrupt delay
 Prevents nuisance start-ups of the engine, adjustable 2-1500 seconds from the factory default setting of 5 seconds by a

qualified dealer.

Engine warm-up
 Ensures engine is ready to assume the load, setpoint approximately 5 seconds.

Engine cool-down
 Allows engine to cool prior to shutdown, setpoint approximately 1 minute.

Programmable exercise
 Operates engine to prevent oil seal drying and damage between power outages by running the generator for 5 minutes every

other week. Also offers a selectable setting for weekly or monthly operation providing flexibility and potentially lower fuel

costs to the owner.

Smart battery charger
 Delivers charge to the battery only when needed at varying rates depending on outdoor air temperature.

Compatible with lead acid and AGM-style batteries.

Main line circuit breaker
 Protects generator from overload.

Electronic governor
 Maintains constant 60 Hz frequency.

Unit

• SAE weather protective enclosure

Sound attenuated enclosures ensure quiet operation and protection against mother nature, withstanding winds up to 150 mph. Hinged key locking roof panel for security. Lift-out front for easy access to all routine maintenance items. Electrostat-

ically applied textured epoxy paint for added durability.

Enclosed critical grade muffler
 Quiet, critical grade muffler is mounted inside the unit to prevent injuries.

Small, compact, attractive
 Makes for an easy, eye appealing installation, as close as 18" away from a building.

Installation System

1 ft (305 mm) flexible fuel line connector Absorbs any generator vibration when connected to rigid pipe.

Direct-to-dirt composite mounting pad
 Complex lattice design prevents settling or sinking of the generator system.

Integral sediment trap
 Prevents particles and moisture from entering the fuel regulator and engine, prolonging engine life.

16/20/22 kW

16/20/22 kW		5	specifications
Generator	C007025 0 C007026 0	C007020 0 C007020 0	0007040 1 0007042 1
Model	G007035-0, G007036-0, G007037-0 (16 kW)	G007038-0, G007039-0 (20 kW)	G007042-1, G007043-1 (22 kW)
Rated Maximum Continuous Power Capacity (LP)	16,000 Watts*	20,000 Watts*	22,000
Rated Maximum Continuous Power Capacity (NG)	16,000 Watts*	18,000 Watts*	19,500
lated Voltage	240	240	240
ated Maximum Continuous Load Current – 240 Volts (LP/NG)	66.6/66.6	83.3/75	91.6/81.3
otal Harmonic Distortion	Less than 5%	Less than 5%	Less than 5%
Main Line Circuit Breaker	70 Amp	100 Amp	100 Amp
hase	1	1	1
umber of Rotor Poles	2	2	2
ated AC Frequency	60 Hz	60 Hz	60Hz
ower Factor	1.0	1.0	1.0
attery Requirement (not included)		40 CCA Minimum or Group 35A0	
nit Weight (lb/kg)	406/186	448/203	466/211
imensions (L x W x H) in/mm		48 x 25 x 29/1218 x 638 x 732	
ound output in dB(A) at 23 ft (7 m) with generator operating at normal load**	66	66	67
ound output in dB(A) at 23 ft (7 m) with generator in Quiet-Test™ low-speed exercise		58	58
xercise duration	5 min	5 min	5 min
Engine			
ype of Engine		GENERAC G-Force 1000 Series	
umber of Cylinders	2	2	2
isplacement	999 cc	999 cc	999 сс
ylinder Block		Aluminum w/ Cast Iron Sleeve	
alve Arrangement	Overhead Valve	Overhead Valve	Overhead Valve
nition System	Solid-state w/ Magneto	Solid-state w/ Magneto	Solid-state w/ Magneto
overnor System	Electronic	Electronic	Electronic
ompression Ratio	9.5:1	9.5:1	9.5:1
itarter	12 Vdc	12 Vdc	12 Vdc
Dil Capacity Including Filter	Approx. 1.9 qt/1.8 L	Approx. 1.9 qt/1.8 L	Approx. 1.9 qt/1.8 L
Operating rpm	3,600	3,600	3,600
uel Consumption			
atural Gas ft ³ /hr (m ³ /hr)	040 (0.47)	004 (5.70)	000 (0.40)
	218 (6.17)	204 (5.78)	228 (6.46)
1/2 Load	· · · · · · · · · · · · · · · · · · ·		
Full Load	309 (8.75)	301 (8.52)	327 (9.26)
•	· · · · · · · · · · · · · · · · · · ·	301 (8.52) 86 (2.37) [8.99]	327 (9.26) 92 (2.53) [9.57]

Controls

2-Line Plain Text Multilingual LCD Display	Simple user interface for ease of operation.
Mode Buttons:Auto	Automatic Start on Utility failure. 7 day exerciser.
Manual	Start with starter control, unit stays on. If utility fails, transfer to load takes place.
Off	Stops unit. Power is removed. Control and charger still operate.
Ready to Run/Maintenance Messages	Standard
Engine Run Hours Indication	Standard
Programmable start delay between 2-1500 seconds	Standard (programmable by dealer only)
Utility Voltage Loss/Return to Utility Adjustable (Brownout Setting)	From 140-171 V/190-216 V
Future Set Capable Exerciser/Exercise Set Error Warning	Standard
Run/Alarm/Maintenance Logs	50 Events Each
Engine Start Sequence	Cyclic cranking: 16 sec on, 7 rest (90 sec maximum duration).
Starter Lock-out	Starter cannot re-engage until 5 sec after engine has stopped.
Smart Battery Charger	Standard
Charger Fault/Missing AC Warning	Standard
Low Battery/Battery Problem Protection and Battery Condition Indication	Standard
Automatic Voltage Regulation with Over and Under Voltage Protection	Standard
Under-Frequency/Overload/Stepper Overcurrent Protection	Standard
Safety Fused/Fuse Problem Protection	Standard
Automatic Low Oil Pressure/High Oil Temperature Shutdown	Standard
Overcrank/Overspeed (@ 72 Hz)/rpm Sense Loss Shutdown	Standard
High Engine Temperature Shutdown	Standard
Internal Fault/Incorrect Wiring Protection	Standard
Common External Fault Capability	Standard
Field Upgradable Firmware	Standard

^{**}Sound levels are taken from the front of the generator. Sound levels taken from other sides of the generator may be higher depending on installation parameters. Rating definitions - Standby: Applicable for supplying emergency power for the duration of the utility power outage. No overload capability is available for this rating. (All ratings in accordance with BS5514, IS03046 and DIN6271). * Maximum kilovolt amps and current are subject to and limited by such factors as fuel Btu/megajoule content, ambient temperature, altitude, engine power and condition, etc. Maximum power decreases about 3.5 percent for each 1,000 feet (304.8 meters) above sea level; and also will decrease about 1 percent for each 6 °C (10 °F) above 16 °C (60 °F).



16/20/22 kW

switch options

Limited Circuits Switch Features

- 16 space, 24 circuit, breakers not included.
- Electrically operated, mechanically-held contacts for fast, positive connections
- Rated for all classes of load, 100% equipment rated, both inductive and resistive.
- 2-pole, 250 VAC contactors.
- 30 millisecond transfer time.
- Dual coil design.
- Rated for both copper and aluminum conductors.
- Main contacts are silver plated or silver alloy to resist welding and sticking.
- NEMA/UL 3R aluminum outdoor enclosure allows for indoor or outdoor mounting flexibility.
- Multi listed for use with 1" standard, tandem, GFCl and AFCl breakers from Siemens, Murray, Eaton and Square D for the most flexible and cost effective install.

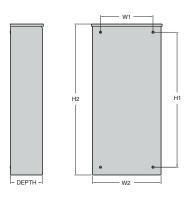
Dimensions

	Height		Wi	dth	Danth
	H1	H2	W1	W2	Depth
in	26.75	30.1	10.5	13.5	6.91
mm	679.4	764.3	266.7	343.0	175.4

Wire Ranges		
Conductor Lug	Neutral Lug	Ground Lug
1/0 - #14	2/0 - #14	2/0 - #14

Model	G007036-0 (16kW)
No. of Poles	2
Current Rating (Amps)	100
Voltage Rating (VAC)	120/240, 1Ø
Utility Voltage Monitor (Fixed)* -Pick-up -Dropout	80% 65%
Return to Utility*	approx. 15 sec
Exercises bi-weekly for 5 minutes*†	Standard
UL Listed	Standard
Total Circuits Available	24
Tandem Breaker Capabilities	8 tandems
Circuit Breaker Protected Available RMS Symmetrical Fault Current @ 250 Volts	10,000

*Function of Evolution Controller
Exercise can be set to weekly or monthly



Service Rated Smart Switch Features

- Includes Digital Power Management Technology standard (DPM).
- Intelligently manages up to four air conditioner loads with no additional hardware.
- Up to four more large (240 VAC) loads can be managed when used in conjunction with Smart Management Modules (SMMs).
- Electrically operated, mechanically-held contacts for fast, clean connections.
- Rated for all classes of load, 100% equipment rated, both inductive and resistive.
- 2-pole, 250 VAC contactors.
- Service equipment rated, dual coil design.
- Rated for both aluminum and copper conductors.
- Main contacts are silver plated or silver alloy to resist welding and sticking.
- NEMA/UL 3R aluminum outdoor enclosure allows for indoor or outdoor mounting flexibility.

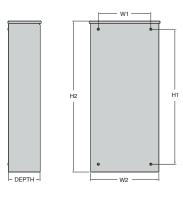
Dimensions

	200 Amps 120/240, 1ø Open Transition Service Rated				
	Height		Width		Donth
	H1	H2	W1	W2	Depth
in	26.75	30.1	10.5	13.5	6.91
mm	679.4	764.3	266.7	343.0	175.4

Model G007037-0 (16 kW)/G007039-0 (20 kW)/G007043-0 (22 kW) No. of Poles 2

No. of Poles	2
Current Rating (Amps)	200
Voltage Rating (VAC)	120/240, 1Ø
Utility Voltage Monitor (Fixed)* -Pick-up -Dropout	80% 65%
Return to Utility*	approx. 13 sec
Exercises bi-weekly for 5 minutes*	Standard
UL Listed	Standard
Enclosure Type	NEMA/UL 3R
Circuit Breaker Protected	22,000
Lug Range	250 MCM - #6

*Function of Evolution Controller Exercise can be set to weekly or monthly





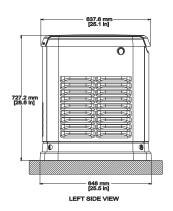
available accessories

· ·		
Model #	Product	Description
G007005-0	Wi-Fi LP Fuel Level Monitor	The Wi-Fi enabled LP fuel level monitor provides constant monitoring of the connected LP fuel tank. Mon itoring the LP tank's fuel level is an important step in making sure your generator is ready to run during ar unexpected power failure. Status alerts are available through a free application to notify when your LP tank

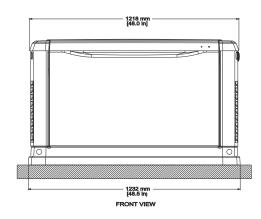
Model #	Product	Description
G007005-0	Wi-Fi LP Fuel Level Monitor	The Wi-Fi enabled LP fuel level monitor provides constant monitoring of the connected LP fuel tank. Monitoring the LP tank's fuel level is an important step in making sure your generator is ready to run during an unexpected power failure. Status alerts are available through a free application to notify when your LP tank is in need of a refill.
G006463-4	Mobile Link™	Generac's Mobile Link allows you to check the status of your generator from anywhere that you have access to an Internet connection from a PC or with any smart device. You will even be notified via e-mail or text message when a change in the generator's status occurs. Available in the U.S. only.
G005819-0	26R Wet Cell Battery	Every standby generator requires a battery to start the system. Generac offers the recommended 26R wet cell battery for use with all air-cooled standby product (excluding PowerPact®).
G007101-0	Battery Pad Warmer	The pad warmer rests under the battery. Recommended for use if the temperature regularly falls below 0°F. (Not necessary for use with AGM-style batteries).
G007102-0	Oil Warmer	Oil warmer slips directly over the oil filter. Recommended for use if the temperature regularly falls below $0^{\circ}F$.
G005621-0	Auxiliary Transfer Switch Contact Kit	The auxiliary transfer switch contact kit allows the transfer switch to lock out a single large electrical load you may not need. Not compatible with 50 amp pre-wired switches.
G007027-0 - Bisque	Fascia Base Wrap Kit (Standard on 22 kW)	The fascia base wrap snaps together around the bottom of the new air cooled generators. This offers a sleek, contoured appearance as well as offering protection from rodents and insects by covering the lifting holes located in the base.
G005703-0 - Bisque	Paint Kit	If the generator enclosure is scratched or damaged, it is important to touch-up the paint to protect from future corrosion. The paint kit includes the necessary paint to properly maintain or touch-up a generator enclosure.
G006485-0	Scheduled Maintenance Kit	Generac's scheduled maintenance kits provide all the hardware necessary to perform complete routine maintenance on a Generac automatic standby generator.
G006873-0	Smart Management Module (50 Amps)	Smart Management Modules are used in conjunction with the Automatic Transfer Switch to increase its power management capabilities. It provides additional power management flexibility not found in any other power management system.

dimensions & UPCs

Dimensions shown are approximate. Refer to installation manual for exact dimensions. DO NOT USE THESE DIMENSIONS FOR INSTALLATION PURPOSES.



16/20/22 kW



Model	UPC
G007035-0	696471070354
G007036-0	696471070361
G007037-0	696471070378
G007038-0	696471070385
G007039-0	696471070392
G007042-0	696471070422
G007043-0	696471070439

