


Series	Elite
Material	16 Gauge, Type 304 stainless steel
Installation Type	Top mount / Drop-in
Configuration	Single bowl
Finish	Soft satin brushed finish
Overall Dimensions	33" x 22"
Bowl Dimensions	30 1/4" x 16 3/4" x 10"
Drain Size	3 5/8"
Finish Available	Stainless Steel
Minimum cabinet size	36"
Template Included	Yes
Clips Included	Yes
Drain Location	Center
Accessories Included	Strainer and Bottom grid

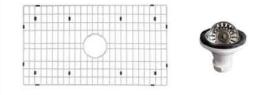
ACCESSORY	
Strainer - L-1	
Bottom Grid - GR-3211	

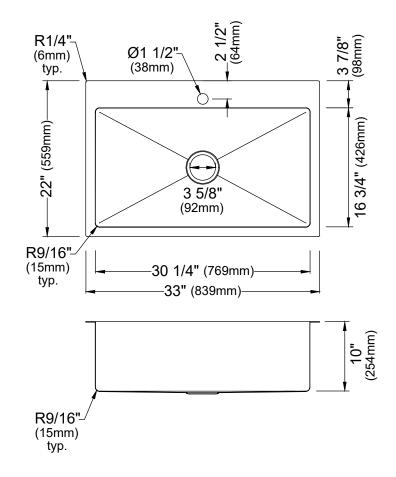
Stocked Color Options



Stainless







Listing and certifications: cUPC

Limited lifetime warranty

We reserve the right to update product specifications without notice. Please visit karran.com for the most current specification sheets. All dimensions are accurate to 1/4". REV 01-2025