

A Brand of 603 Products, LLC

Spira SPA-A001 Address Plate

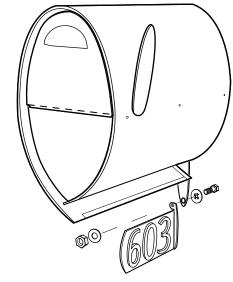
Kit includes:

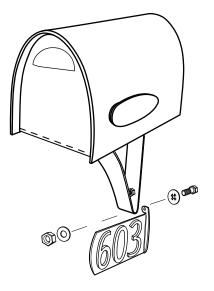
• SPA-A001 Address Plate with Pre-installed Numbers

Assembly Instructions:

1. Install to lower bracket fastener as shown

2. Tighten with 9/16" Wrench or Socket





Spira SPA-A002 Address Plate

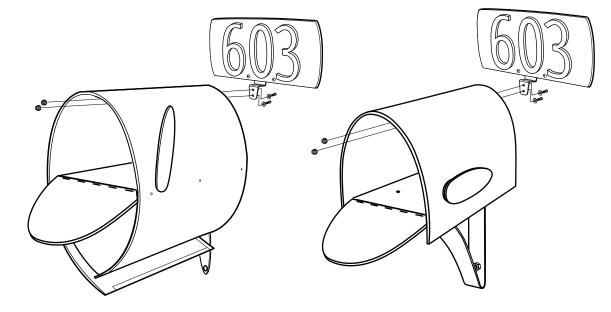
Kit includes:

- SPA-A002 Address Plate with Pre-installed Numbers
- (2) Stainless Steel Screws (2) Stain less Steel Washers and (2) Flanged Locknuts

Assembly Instructions:

1. Install to lower bracket fastener as shown

2. Tighten with Phillips Screwdriver





www.SpiraMailbox.com - Telephone 603-836-0516 © Spira Mailbox by 603 Products, LLC

