

BASE CABINET DIMENSIONS

60" W x 21.5" D x 34.5" H



FEATURES

- Solid wood frame & plywood panels
- Dovetail drawers and joints
- Soft closing doors & drawers

HARDWARE FINISHES*

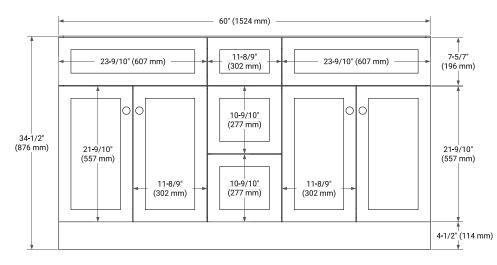


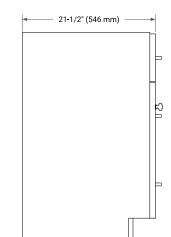
Hardware comes preinstalled with the illustrated option. Other finishes are available on our online store if you prefer a different one.

AVAILABLE COLORS

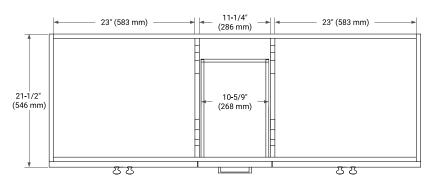


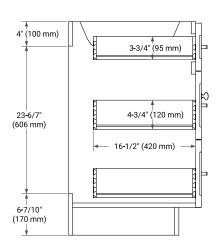
FRONT VIEW





PLAN VIEW





www.arielbath.com

SIDE VIEW

OVERALL DIMENSIONS

61" W x 22" D x 0.75" H

COUNTERTOP OPTIONS



Carrara Marble

FEATURES

- Solid countertop with mitered edges & seams
- Undermount white rectangular sink
- Pre-drilled for 8" widespread faucet

INCLUDED

- Countertop
- Matching Backsplash
- Rectangle Sinks

- 61" (1550 mm) 8" (204 mm) 2-1/2" (63.5 mm) 0 0 0 Ο)___Q___ 1-3/8" (35 mm) 3/4" (18 mm) 22" (559 mm) 12" (305 mm) 17-1/8" (435 mm) 5" (127 mm) 12**-**3/4" (322 mm) 4" (102 mm) THREE DIMENSIONAL COUNTERTOP VIEW 3/4" (18 mm) 61" (1550 mm) ^{22"}(559 mm)

COUNTERTOP PLAN VIEW

EDGE SIDE VIEW